Certified in accordance with DIN EN ISO 9001/14001 and OHSAS 18001



Expert Comment Date: 02.09

Principal: Nolim b.v.

Rheastraat 21 5047 TL Tilburg Netherlands

Project: Determination of the compressive stress for support plates

of elastomer (HMPE 500 R), according to EN ISO 844: 2014

Order dated: 02.08.2016

Our ref: 124961298

Person responsible: Dipl.-Ing.(FH) Andrè May

Telephone **No.**: +49 (0) 911 655-4845

Fax No.: +49 (0) 911 655-4851

e-mail: andre.may@de.tuv.com

This document includes 9 pages.

This document may be published in its full wording only. Every publication in brief form or as an excerpt requires prior authorization by TUEV Rheinland LGA Bautechnik GmbH.

For the order processing, we have stored significant Daten and your address.

Data protection is guaranteed.

TUEV Rheinland Industrie Service GmbH Tillystrasse 2 90431 Nuremberg

Tel +49 911 655 4845 Fax +49 911 655 4841 Mail bautechnik@de.tuv.com

Company Management

Stephan Frense Marcus shrub

Nuremberg HRB 20586 Tax No. 241/115/90733 VAT Id. No.. DE813835574

Webwww.tuv.com

Certified in accordance with DIN EN ISO 9001/14001 and OHSAS 18001



1 Reference

Instruction of TUEV Rheinland Industrie Service (TUEV Rheinland), dated 02.08.2016, by Nolim b.v. in der Rheastraat 21, 5047 TL Tilburg, Netherlands.

2 Preliminary notes

The instruction includes the determination of the compressive stresses in 2 different support plates of elastomer (HMPE 500 R) with different types of use. Plate Type 1 is planned for use as a crane support plate; Plate Type 2 for use as a drive plate.

3 Documents

- [1] Instruction Co. Nolim b.v., dated 02.08.2016
- [2] EN ISO 844:2014 Hard Foamed Materials determination of the pressure characteristics

4 Investigation basics

On the part of the Principal, 2x5 test specimens were made available, i.e. 5 test specimens per plate type. The test specimens with the dimensions 50 mm x 50 mm x 40 mm (Plate Type 1) were delivered by the principal for use as a drive plate and the test specimens with the dimensions 50 mm x 50 mm x 15 mm (Plate Type 2) for use as a crane support plate The investigation procedure was implemented according to EN ISO 844: 2014 "Hard foamed materials - determination of the pressure characteristics", Process A. This process includes the determination of the compressive stress with 10% strain.

The experiments were implemented on the company grounds of TUEV Rheinland in Nuremberg.



5 Investigation procedure

The investigation procedure was implemented on 25.08.2016 in a universal testing machine of Class 1, in accordance with DIN ISO 7500-1. The preparatory treatment was implemented, in accordance with DIN ISO 844, Chapter 7.4, at 23°C and a relative humidity of 50%.




Fig. 1: Plate Type 1: Dimensions: 50 mm x 50 mm x 40 mm, test specimen 1 to 5




Fig. 2: Plate Type 1: Dimensions: 50 mm x 50 mm x 40 mm, test specimen 3

Certified in accordance with DIN EN ISO 9001/14001 and OHSAS 18001






Fig. 3: Plate Type 1: Dimensions: 50 mm x 50 mm x 40 mm, test specimen 1



Fig. 4: Plate Type 2: Dimensions: 50 mm x 50 mm x 15 mm, test specimen 1 to 5






Fig. 5: Plate Type 2: Dimensions: 50 mm x 50 mm x 15 mm, test specimen 1




Fig. 6: Plate Type 2: Dimensions: 50 mm x 50 mm x 15 mm, test specimen 1

Certified in accordance with DIN EN ISO 9001/14001 and OHSAS 18001





Fig. 7: Test Rig EDC 580




Fig. 8: Investigation Plate Type 1, test specimen 1

Certified in accordance with DIN EN ISO 9001/14001 and OHSAS 18001



6 Assessment of the results

Plate Type 1 - 50 mm x 50 mm x 40 mm:

Test parameters

Test specification: Pressure test Machine type: EDC580 Force transducer; 200kN

Strain gauge:

Mounting device: None

Test room: Lower test room

Specimen dimensions: a = 50 mm; b = 50 mm; h = 40 mm; m = 100 g

Length specifications: Le = 15.1 mm; Lc = 15.1 mmTest rates: V0 = 5 mm/min; V1 = 10 mm/min

Switching points: Investigation end criteria: F0 = 50 N

Pressure test

Extension [%]

Result table

	F10	O10	E10	X10
	Н	MPa	%	mm
1	70790.3	28	10.0	4.0
2	71549.0	29	10.0	4.0
3	72111.6	29	10.0	4.0
4	72668.8	29	10.0	4.0
5	71207.3	28	10.0	4.0

Fig. 9: Assessment Plate Type 1, test specimen 1 to 5

Certified in accordance with DIN EN ISO 9001/14001 and OHSAS 18001



Plate Type 2 - 50 mm x 50 mm x 15 mm:

Test parameters

Test specification: Pressure test Machine type: EDC580 Force transducer; 200kN

Strain gauge:

None

Mounting device: Test room: Lower test room

Specimen dimensions: a = 50 mm; b = 50 mm; h = 15.1 mm; m = 100 g

Length specifications: Le = 15.1 mm; Lc = 15.1 mmV0 = 4 mm/min; V1 = 5 mm/min Test rates:

Switching points: F0 = 50 N

Investigation end criteria:

Pressure test

Extension [%]

	F10	O10	E10	X10
	N	MPa	%	mm
1	65314.3	26	10.0	1.5
2	62671.6	25	10.0	1.5
3	63405.1	25	10.0	1.5
4	62597.8	25	10.0	1.5
5	64253.6	26	10.0	1.5

Fig. 10: Assessment Plate Type 2, test specimen 1 to 5

Certified in accordance with DIN EN ISO 9001/14001 and OHSAS 18001



7 Summary

TUEV Rheinland was instructed with the determination of the compressive stresses, in accordance with EN ISO 844:2014 (Process A), in support plates of elastomer (HMPE 500 R). The experiments were implemented on 2 plate types. The results of the mean compressive stresses for strain at 10% shrinkage, in accordance with Process A, are represented as follows:

Plate Type 1 (50 mm x 50 mm x 40 mm): $\sigma^{1}_{10\%,k} = 29.0 \text{ N/mm}^{2} \text{ (F} = 71.66 kN)$

Plate Type 2 (50 mm x 50 mm x 15 mm): $\sigma^2_{10\%,k} = 25.0 \text{ N/mm}^2 \text{ (F} = 63.65 \text{ kN)}$

The test results refer to the samples in the delivered status.

TUEV Rheinland Industrie Service GmbH

Dieter Straussberger

D. Ofray for

Dipl.-Ing. (FH)

Business field manager

Distribution:

Nolim b.v., Mr. Sjaak Verbeek; e-mail: info@nolim.nl

Andrè May Dipl.-Ing. (FH)

Person responsible